ATLANTA'S NEW CHOICE CobbCountyAirport.org

Airport Strategic Planning Board (Airport Advisory Board) MEETING AGENDA

Monday, April 9th, 2018 4:00 P.M. Airport Administration Building 1723 McCollum Parkway – ENTRANCE A

Kennesaw, GA 30144

I. Call to Order

II. APPROVE MINUTES

• No Changes to Original Draft



FAA Offices almost dried in.

June completion – July occupancy.



III. AIRPORT STATUS REPORT INTERNATIONAL OPERATORS CONFERENCE



BRONZE SPONSOR OF NBAA International Operators Conference





- New Special Aviation Service Operator (SASO)
 Sparkle Clean Aircraft Washing
 - Current List of 20 Commercial Tenants
 - 1 FBO
 - 4 Airplane Flight Schools
 - 1 Helicopter Flight School
 - 3 Aircraft Charter Companies
 - 5 Aircraft / Avionics Maintenance
 - 1 Aircraft Assembler / Sales
 - 3 Aircraft Washing Companies/Biplane Rides and Restaurant



- Aircraft Incident
- Mechanical Failure
 Wheel Collapse
- A/C Removed 45
 minutes after
 receiving FAA
 release



- Federal / State Issues
 - Gateway to DCA Program
 - Congressman Letter sent



- ATC Corporation proposal is dead.
- Taxiway B & Apron Crack Seal State Grant Funding available in July. (Year early)
- N. Apron Phase 2 Rehab project moved to next level of funding competition.

IV. GENERAL STATUS REPORT

BOC approved upgrading an existing Part Time Crew Position to Full Time Maintenance Employee Position

Airport Maintenance Staff:

- 1- Maintenance Supervisor FT
- 1 Equipment Operator FT (Currently Advertised)
- 1 Maintenance Crew PT





FAA/STATE BI-ANNUAL AIRPORT INSPECTION

Summary:

- Airport received no corrective actions.
- Commendation: Airport commended there were no inoperable runway lights and the airport grounds were very well maintained.

Recommendations:

- Remove obstructions to Runway 9 runway end to eliminate need for displaced threshold. (Addressed in new Master Plan by relocating McCollum Pkwy / Old 41)
- Relocate North parallel taxiway for greater separation from runway. (Addressed in new Master Plan)

• AIR TRAFFIC REVIEW (HANDOUT)

September - February (6-month Period)

	Total Traffic			IFR Traffic		
	2017	2018		2017	2018	
				1	1	
Dekalb County	75,518	75,516	0%	33,396	34,467	3%
Savannah	44,493	44,030	-1%	32,868	33,774	3%
Gwinnett County	42,097	43,657	4%	7,555	8,066	7%
Cobb County	30,729	29,375	-4%	5,797	5,872	1%
Fulton County	23,328	23,459	1%	10,262	10,613	3%
Athens	19,747	18,568	-6%	4,747	4,774	1%
Columbus	8,347	13,836	66%	3,863	4,093	6%
Augusta	12,433	12,923	4%	9,233	9,561	4%
Albany	9,998	11,943	19%	3,879	3,829	-1%
Macon	6,935	6,905	0%	3,812	3,963	4%
STATE TOTAL	273,625	280,212	2%	115,412	119,012	3%
	VFR Itinerant	t		<u>Touch a</u>	nd Go's	
	<u>VFR Itinerant</u> 2017	<u>t</u> 2018		<u>Touch a</u> 2017	<u>nd Go's</u> 2018	
Dekalh County	2017	2018	-7%	2017	2018	3%
Dekalb County Savannah	2017 24,194	2018 22,519	-7%	2017 17,928	2018 18,530	3%
Dekalb County Savannah Gwinnett County	2017	2018	-7% -13% -5%	2017	2018	3% -10% 10%
Savannah	2017 24,194 7,447	2018 22,519 6,476	-13%	2017 17,928 4,178	2018 18,530 3,780	-10%
Savannah Gwinnett County	2017 24,194 7,447 16,129	2018 22,519 6,476 15,259	-13% -5%	2017 17,928 4,178 18,413	2018 18,530 3,780 20,332	-10% 10%
Savannah Gwinnett County Cobb County	2017 24,194 7,447 16,129 11,943	2018 22,519 6,476 15,259 11,843	-13% -5% -1%	2017 17,928 4,178 18,413 12,989	2018 18,530 3,780 20,332 11,660	-10% 10% -10%
Savannah Gwinnett County Cobb County Fulton County	2017 24,194 7,447 16,129 11,943 4,842	2018 22,519 6,476 15,259 11,843 4,304	-13% -5% -1% -11%	2017 17,928 4,178 18,413 12,989 8,224	2018 18,530 3,780 20,332 11,660 8,542	-10% 10% -10% 4%
Savannah Gwinnett County Cobb County Fulton County Athens	2017 24,194 7,447 16,129 11,943 4,842 8,341	2018 22,519 6,476 15,259 11,843 4,304 7,453	-13% -5% -1% -11% -11%	2017 17,928 4,178 18,413 12,989 8,224 6,659	2018 18,530 3,780 20,332 11,660 8,542 6,341	-10% 10% -10% 4% -5%
Savannah Gwinnett County Cobb County Fulton County Athens Columbus	2017 24,194 7,447 16,129 11,943 4,842 8,341 2,449	2018 22,519 6,476 15,259 11,843 4,304 7,453 3,982	-13% -5% -1% -11% -11% 63%	2017 17,928 4,178 18,413 12,989 8,224 6,659 2,035	2018 18,530 3,780 20,332 11,660 8,542 6,341 5,761	-10% 10% -10% 4% -5% 183%
Savannah Gwinnett County Cobb County Fulton County Athens Columbus Augusta	2017 24,194 7,447 16,129 11,943 4,842 8,341 2,449 1,403	2018 22,519 6,476 15,259 11,843 4,304 7,453 3,982 1,470	-13% -5% -1% -11% -11% 63% 5%	2017 17,928 4,178 18,413 12,989 8,224 6,659 2,035 1,797	2018 18,530 3,780 20,332 11,660 8,542 6,341 5,761 1,892	-10% 10% -10% 4% -5% 183% 5%

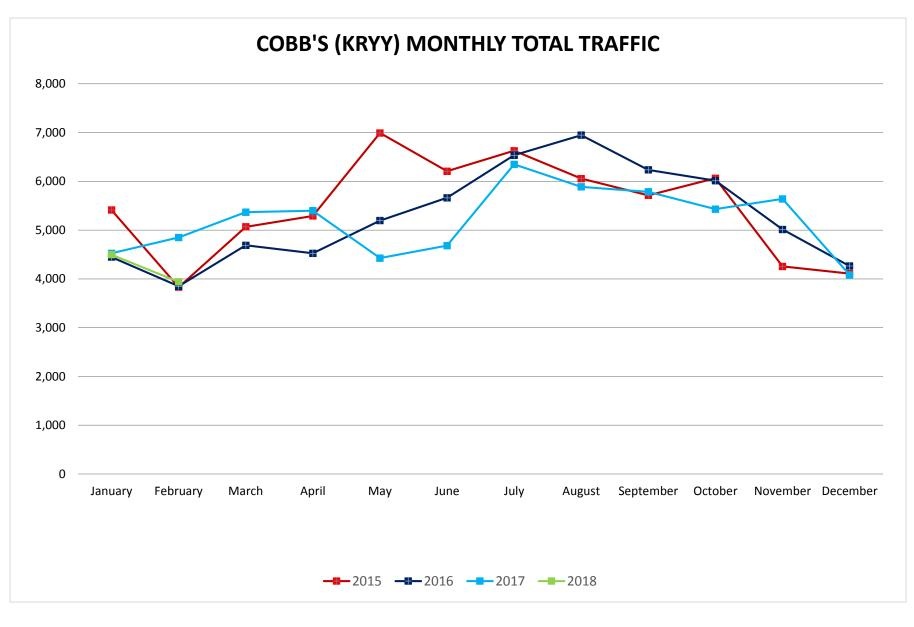
March - February (12-month Period)

	Total Traffic			IFR Traffic		
	2017	2018		2017	2018	
Dekalb County	159,357	158,015	-1%	66,907	67,404	1%
Gwinnett County	86,072	94,926	10%	15,056	15,677	4%
Savannah	93,291	93,456	0%	68,315	70,815	4%
Cobb County	64,278	61,148	-5%	11,484	11,868	3%
Fulton County	53,637	49,827	-7%	20,075	20,708	3%
Athens	36,536	33,506	-8%	8,541	8,832	3%
Augusta	28,160	28,725	2%	21,632	22,192	3%
Columbus	17,397	25,919	49%	7,975	8,222	3%
Albany	19,852	23,119	16%	6,965	6,904	-1%
Macon	14,229	14,020	-1%	7,494	7,617	2%
STATE TOTAL	572,809	582,661	2%	234,444	240,239	2%
	VFR Itinerant			Touch an	d Go's	
	<u>VFR Itinerant</u> 2017	2018		<u>Touch an</u> 2017	<u>d Go's</u> 2018	
Dekalh County	2017		-7%	2017	2018	1%
Dekalb County	2017 52,563	49,039	-7%	2017 39,887	2018 41,572	4%
Gwinnett County	2017 52,563 32,820	49,039 32,876	0%	2017 39,887 38,196	2018 41,572 46,373	21%
Gwinnett County Savannah	2017 52,563 32,820 15,789	49,039 32,876 15,081	0% -4%	2017 39,887 38,196 9,187	2018 41,572 46,373 7,560	21% -18%
Gwinnett County Savannah Cobb County	2017 52,563 32,820 15,789 25,071	49,039 32,876 15,081 24,361	0% -4% -3%	2017 39,887 38,196 9,187 27,723	2018 41,572 46,373 7,560 24,919	21% -18% -10%
Gwinnett County Savannah Cobb County Fulton County	2017 52,563 32,820 15,789 25,071 10,530	49,039 32,876 15,081 24,361 9,254	0% -4% -3% -12%	2017 39,887 38,196 9,187 27,723 23,032	2018 41,572 46,373 7,560 24,919 19,865	21% -18% -10% -14%
Gwinnett County Savannah Cobb County Fulton County Athens	2017 52,563 32,820 15,789 25,071 10,530 16,117	49,039 32,876 15,081 24,361 9,254 14,354	0% -4% - 3% -12% -11%	2017 39,887 38,196 9,187 27,723 23,032 11,878	2018 41,572 46,373 7,560 24,919 19,865 10,320	21% -18% -10% -14% -13%
Gwinnett County Savannah Cobb County Fulton County Athens Augusta	2017 52,563 32,820 15,789 25,071 10,530 16,117 2,906	49,039 32,876 15,081 24,361 9,254 14,354 2,932	0% -4% -3% -12% -11% 1%	2017 39,887 38,196 9,187 27,723 23,032 11,878 3,622	2018 41,572 46,373 7,560 24,919 19,865 10,320 3,601	21% -18% -10% -14% -13% -1%
Gwinnett County Savannah Cobb County Fulton County Athens Augusta Columbus	2017 52,563 32,820 15,789 25,071 10,530 16,117 2,906 4,591	49,039 32,876 15,081 24,361 9,254 14,354 2,932 7,559	0% -4% - 3% -12% -11% 1% 65%	2017 39,887 38,196 9,187 27,723 23,032 11,878 3,622 4,831	2018 41,572 46,373 7,560 24,919 19,865 10,320 3,601 10,138	21% -18% -10% -14% -13% -1% 110%
Gwinnett County Savannah Cobb County Fulton County Athens Augusta Columbus Albany	2017 52,563 32,820 15,789 25,071 10,530 16,117 2,906 4,591 6,713	49,039 32,876 15,081 24,361 9,254 14,354 2,932 7,559 7,570	0% -4% -3% -12% -11% 1% 65% 13%	2017 39,887 38,196 9,187 27,723 23,032 11,878 3,622 4,831 6,174	2018 41,572 46,373 7,560 24,919 19,865 10,320 3,601 10,138 8,645	21% -18% -10% -14% -13% -1% 110% 40%
Gwinnett County Savannah Cobb County Fulton County Athens Augusta Columbus	2017 52,563 32,820 15,789 25,071 10,530 16,117 2,906 4,591	49,039 32,876 15,081 24,361 9,254 14,354 2,932 7,559	0% -4% - 3% -12% -11% 1% 65%	2017 39,887 38,196 9,187 27,723 23,032 11,878 3,622 4,831	2018 41,572 46,373 7,560 24,919 19,865 10,320 3,601 10,138	21% -18% -10% -14% -13% -1% 110%

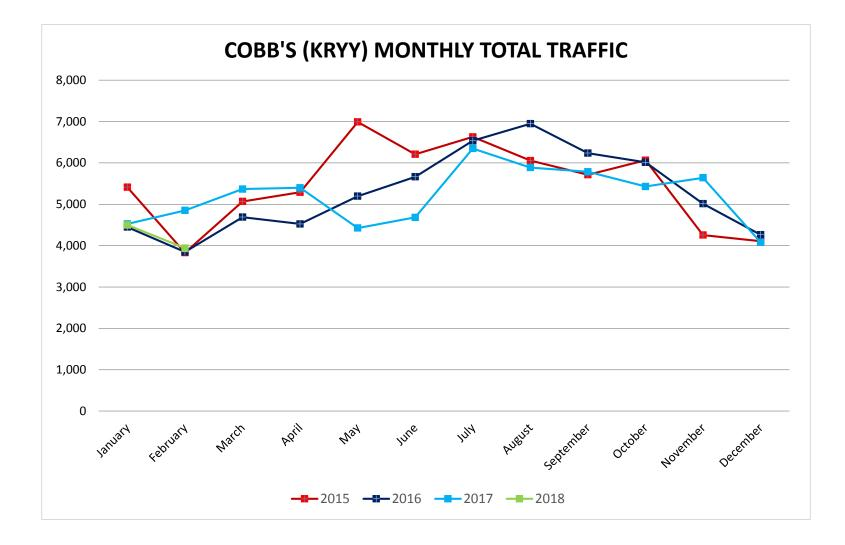
Compiled: April 2, 2018

Compiled: April 2, 2018

• TOTAL TRAFFIC



• IFR TRAFFIC



International Arrivals



	2015	2016	2017	2018
QTR 1		20	21	20
QTR 2		24	30	
QTR 3	14	30	21	
QTR 4	17	19	18	

III. FBO STATUS REPORT

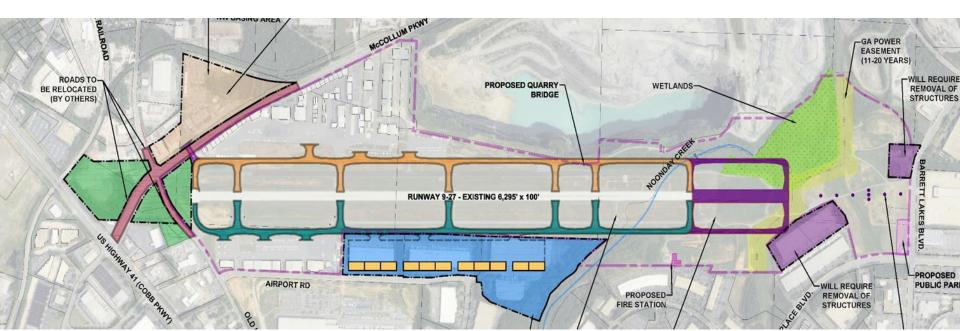
3 New Turbine Aircraft Super Bowl Planning in full swing



IV. OLD BUSINESS

A. AIRPORT MASTER PLAN UPDATE

- CONDITIONAL APPROVAL RECEIVED
- AWAITING STATE TO RETURN SIGN COPIES
- COMPLETE



Roadway Alternative Analysis

Board of Commissioners approved contract with Kimley-Horn for development of a Kennesaw Due West Road and McCollum Parkway Surface Transportation Plan

- Information Gathering: COMPLETE
- Stakeholder Meetings: COMPLETE
- Develop Alternatives: COMPLETE
- Follow up with Stakeholders: COMPLETE
- FAA/State Requests FAA Airspace Study: Gathering info
- Prepare Alternative Analysis Report
- BOC Workshop Presentation April 2018

IV. OLD BUSINESS **B. ENVIRONMENTAL ASSESSMENT**

Environmental Assessment must be completed prior to construction of Federally Funded Master Plan Projects

Scope of Services for EA has been submitted to the State/FAA for review.

Scope includes the first 10-years of projects. (Separate EA will be needed for runway extension)

Partial Federal Funding has been tentatively allocated for the EA.

SCOPE OF WORK UNDER REVIEW FOR 10-YEARS OF WORK

<u>0-5 years</u>

Taxiway A Relocation Land Acquisition - Southside Basing Area

6-10 years

Runway 9 Safety Area Taxiway B Relocation Land Acquisition - Northside Basing Area

IV. OLD BUSINESS C. MALSF – Approach Light Project

Activation is pending the completion of final construction issues and the FAA's approval and certification of the MALSF system. We anticipate that this process may take a few months. MALSF successfully completed a preliminary flight check.

SMSD Completed

FAA Regional Review being Finalized (Corrected by FAA from previous report)

Next step - Submittal to FAA HQ

FAA Navaids Engineering in charge of process

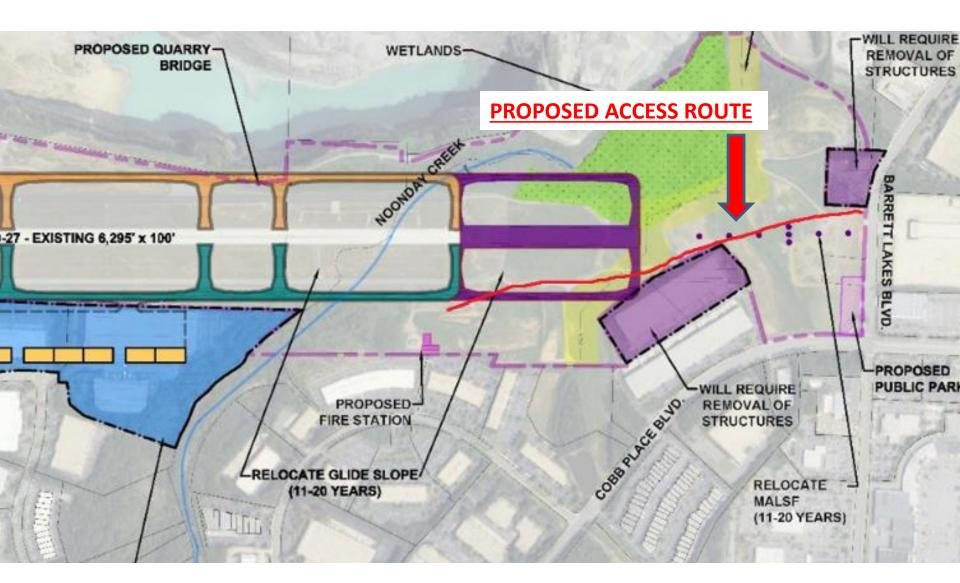
IV. OLD BUSINESS

C. ARFF



- Fire Dept hiring Architect for Station 31
- Architect to plan for Airport Maintenance Facility
- New ARFF Vehicle on order (August delivery)
- Access Easement efforts suspended
- Fire Dept proposing construction of ARFF Station in late 2018





IV. OLD BUSINESS

D. Financial Model for Property Acquisitions

Arrangement in process to discuss with FAA Commitment Level to Airport Projects.

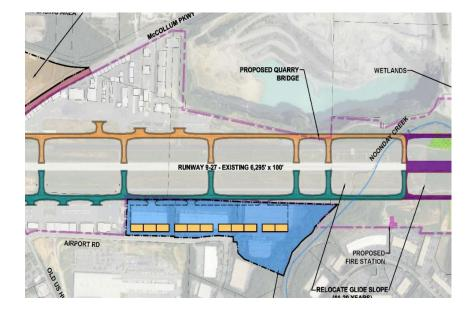
Discussed opportunity with FBO and Private Developer

Property Owner reports Warehouses "Long Term Hold" (5-10 years)

Bond options

Future SPLOST Funding

End User Agreement / 3P



V. NEW BUSINESS **B. SUPER BOWL PLANNING**

Super Bowl could attract up to 1,700 Corporate Aircraft

Met with FBO Leadership to discuss planning efforts:

Marketing – Opportunity to introduce RYY to users researching Super Bowl options, Conferences, Print Advertising, Direct Mailings

Exposure for Customs Facility – Identify potential international flights arriving for SB

Aircraft Parking Plan – Maximize and identify optimum parking plan

Winter Weather Planning – prepare and plan for winter weather (spreader/plow)

Facilities / Personnel – Resources being evaluated.



VI. NEXT MEETING/ADJOURN

Time

1st Monday, June 4, 2018 4:00 pm

Date

Airport Admin Bldg

Location

